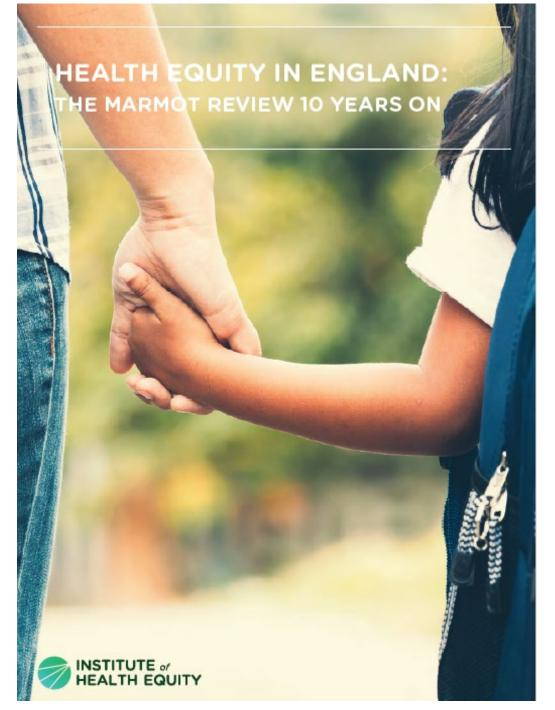




BUILD BACK FAIRER IN GREATER MANCHESTER: HEALTH EQUITY AND DIGNIFIED LIVES

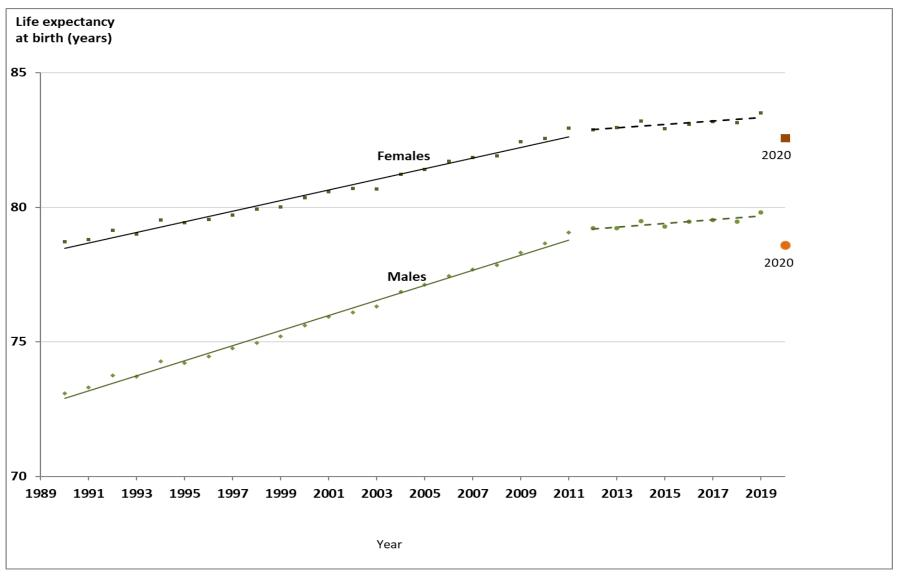




HEALTH EQUITY IN ENGLAND: THE MARMOT REVIEW 10 YEARS ON

Life expectancy at birth E & W 1989-2020

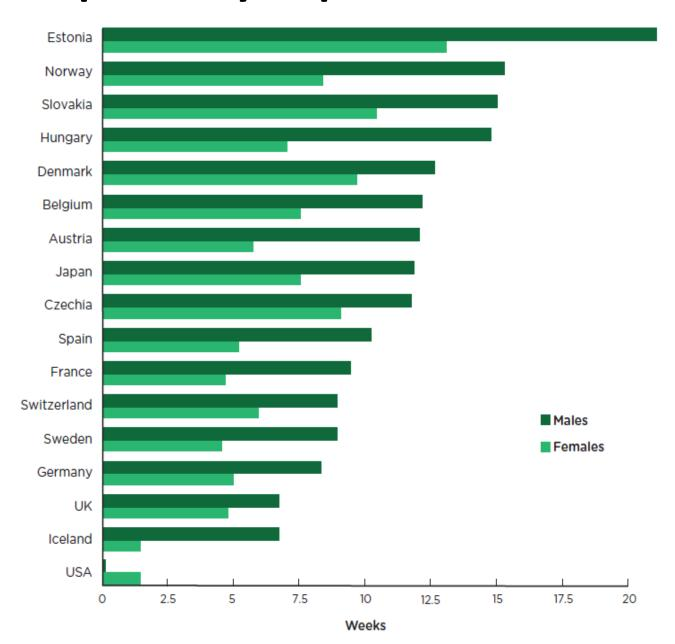




Source: ONS Single Year Life Tables, England and Wales, 1980 to 2020

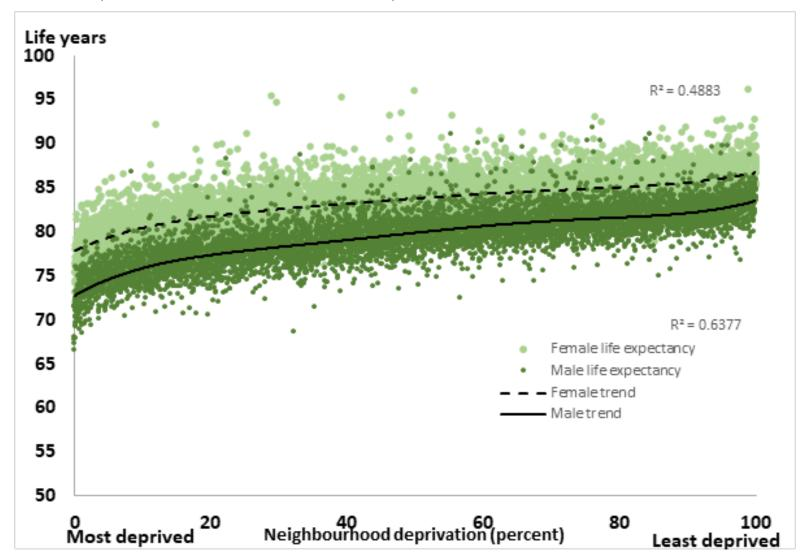
https://www.ons.gov.uk/peoplepopulationandcommunity/birthsdeathsandmarriages/lifeexpectancies/datasets/singleyearlife

Annual life expectancy improvement in weeks, 2011 to 2017





Life expectancy at birth for neighborhoods (MSOAs) in England by sex and deprivation (based on IMD2019), 2016-20





MARMOT PRINCIPLES

- Give every child the best start in life
- Enable all children, young people and adults to maximise their capabilities and have control over their lives
- Create fair employment and good work for all
- Ensure healthy standard of living for all

- Create and develop healthy and sustainable places and communities
- Strengthen the role and impact of ill health prevention
- Tackle discrimination, racism and their outcomes
- Pursue environmental sustainability and health equity together



MARMOT PRINCIPLES

- Give every child the best start in life
- Enable all children, young people and adults to maximise their capabilities and have control over their lives
- Create fair employment and good work for all
- Ensure healthy standard of living for all

- Create and develop healthy and sustainable places and communities
- Strengthen the role and impact of ill health prevention
- Tackle discrimination, racism and their outcomes
- Pursue environmental sustainability and health equity together



Beyond the mantra of Build Back better

Build Back Fairer

A moral and practical way to think about Levelling up

Equity of health and well-being at the heart of policy



Build Back Fairer: the opportunity is now

- Coventry a Marmot City from 2013
- Institute of Health Equity has been approached by local governments all across the country LG, police, other agencies
- Legal and General invited us to help them to develop a mission to improve communities – greater health equity will be a measure of success
- Other business and the voluntary sector



Why Greater Manchester?

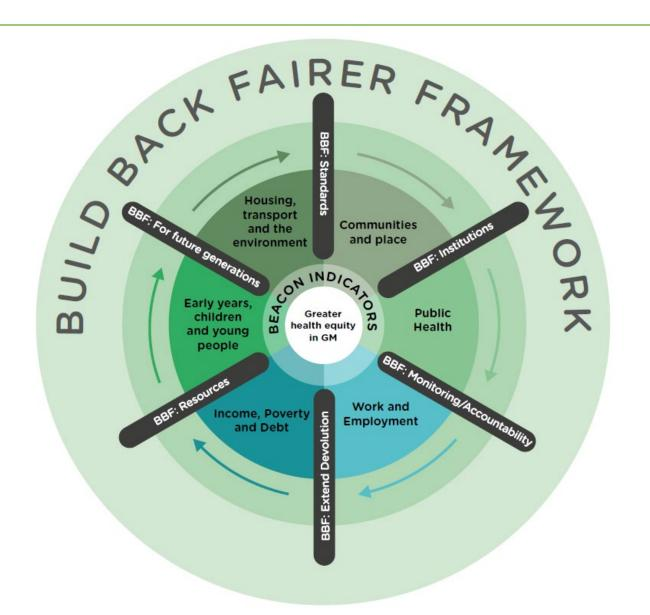
• They wanted us to work together. Partnership is key

Manchester has an inspiring vision for the future

• They invited us to help inform that vision and make it practical

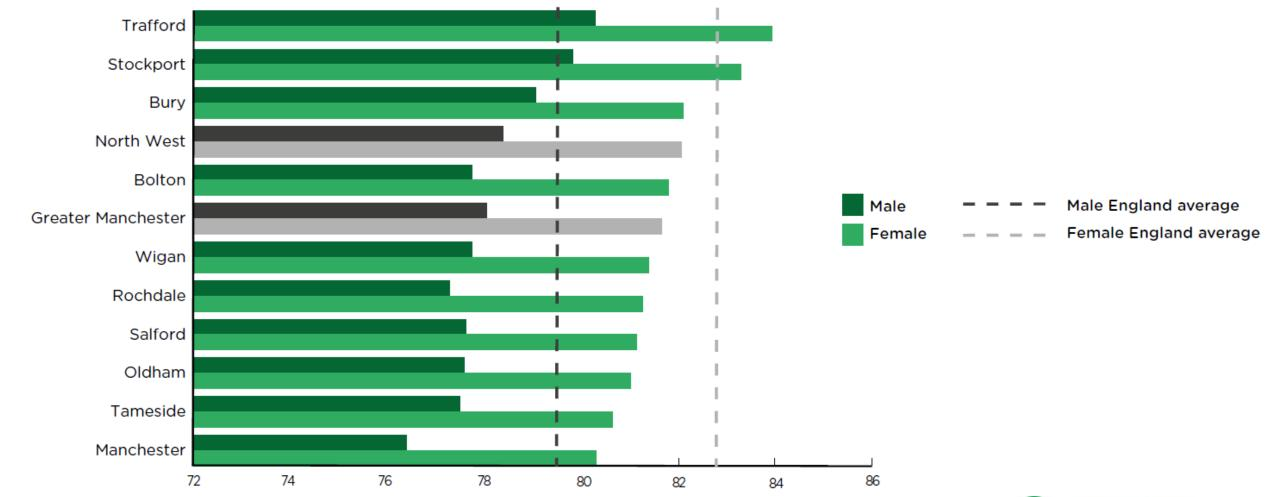
Leadership and cross-sector working

Framework for Building Back Fairer in Greater Manchester

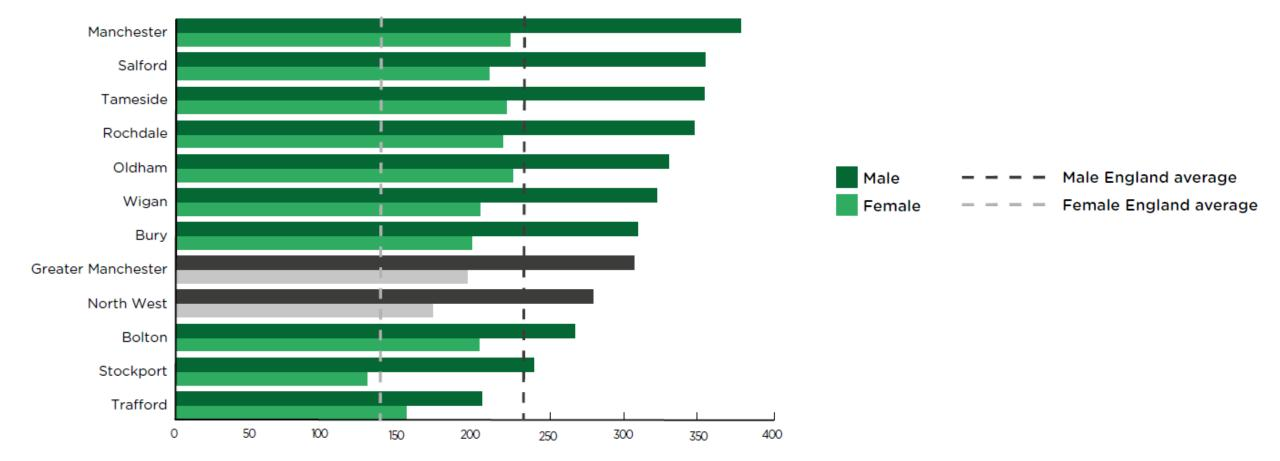





Estimated male and female life expectancy at birth for Greater Manchester, its local authorities, the North West region and England, 2017–2019



Age standardised COVID-19 mortality per 100,000 for England, the North West, Greater Manchester and its local authorities, 13 month total (Mar 2020 - April 2021)



Age standardised mortality rate (per 100,000) due to COVID-19







Life expectancy decline in 2020 (provisional)

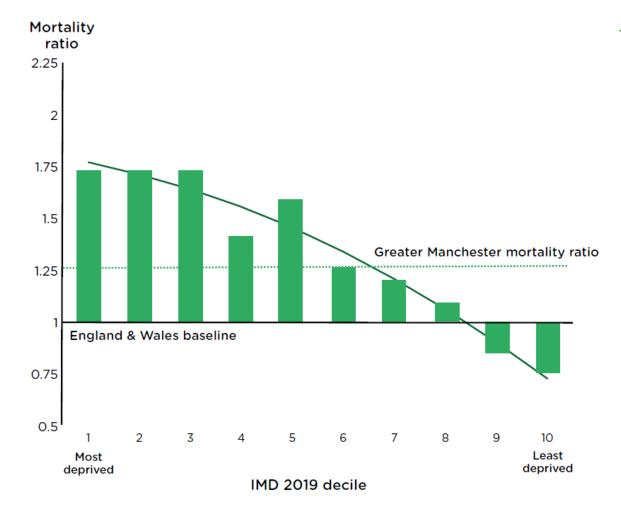
	Female	Male
North West	1.2 years	1.6 years
England	0.9 years	1.3 years

Source: Public Health England

Age and sex-standardised COVID-19 mortality ratios by deprivation deciles of MSOAs* in Greater Manchester against the England and Wales baseline, Mar 2020 - Jan

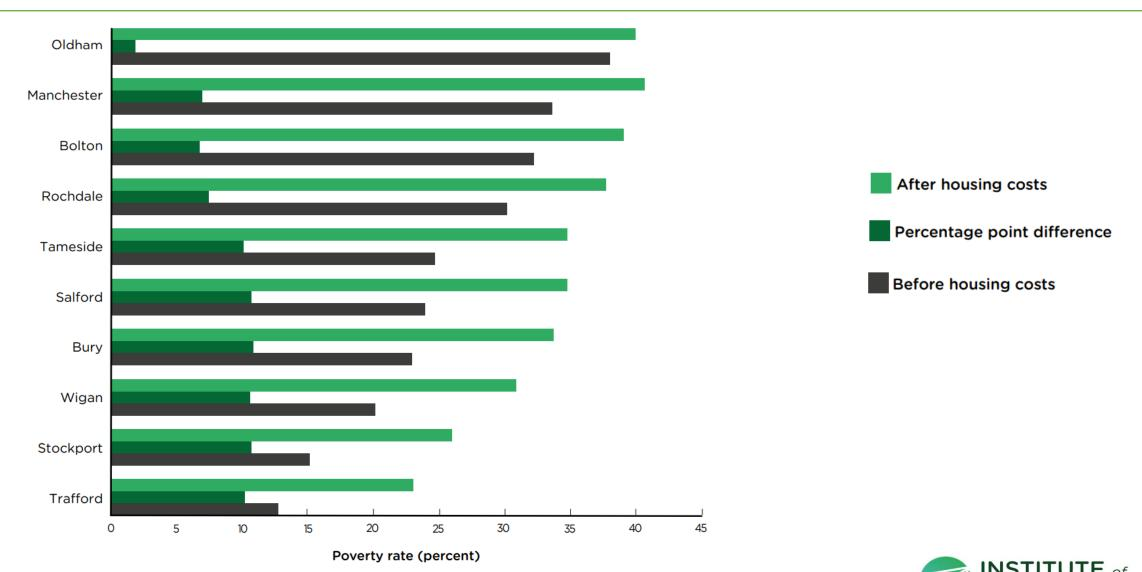
2021

COVID-19 mortality ratios



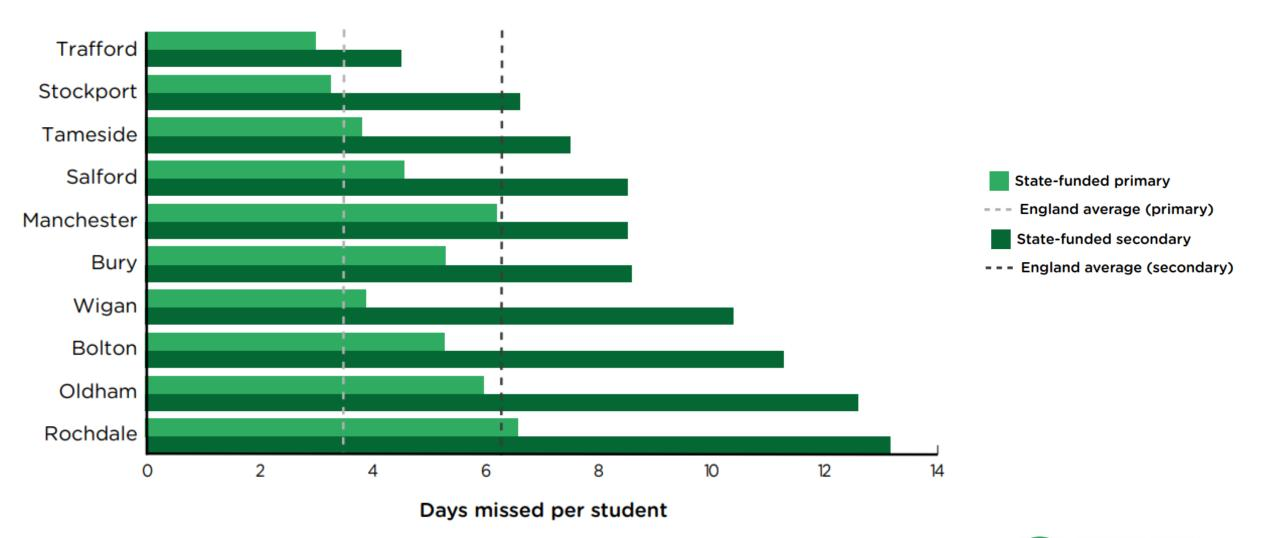


Rates of child poverty in local authorities in Greater Manchester, before and after housing costs, and percentage point difference, 2018/19



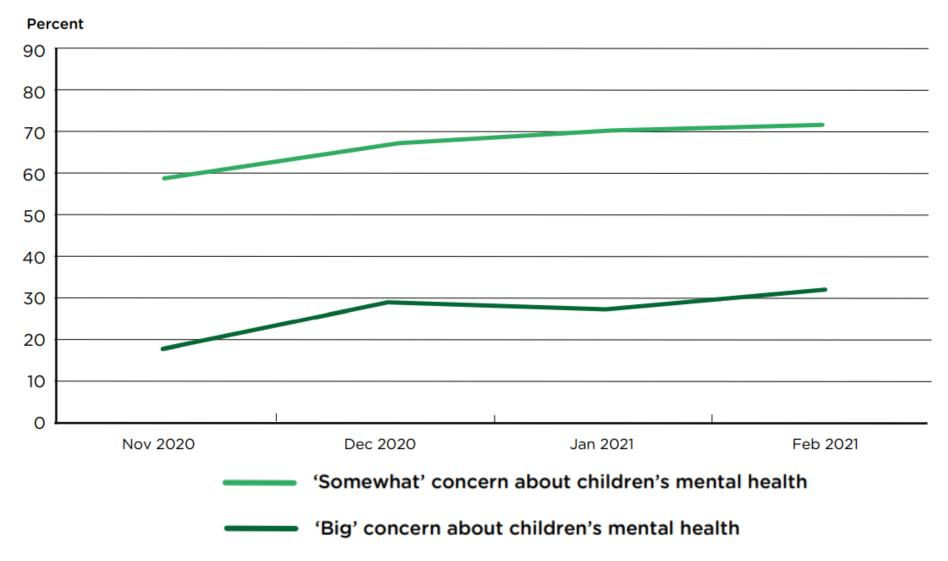
Source: Greater Manchester Poverty Monitor

Days of classroom learning missed per student, Greater Manchester and England, September – December 2020





Parents' level of concern about children's mental health in Greater Manchester, November 2020– February 2021

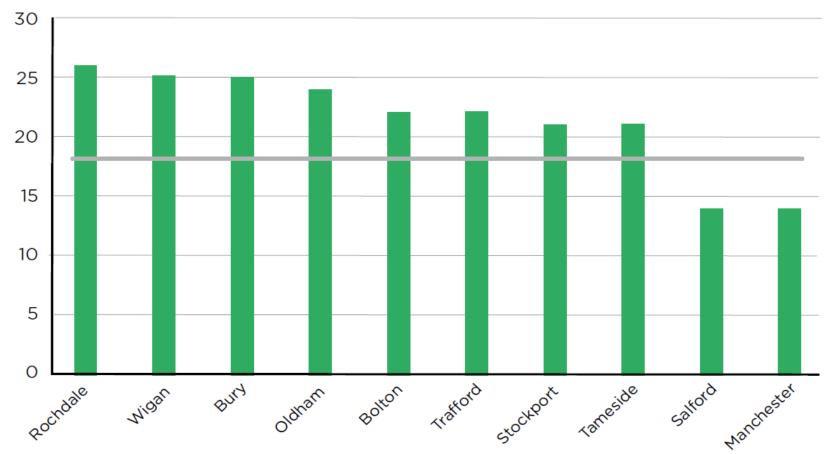




Source: BMG, Greater Manchester Combined Authority

Proportion of employees that were low paid in GM, and Great Britain average, 2017



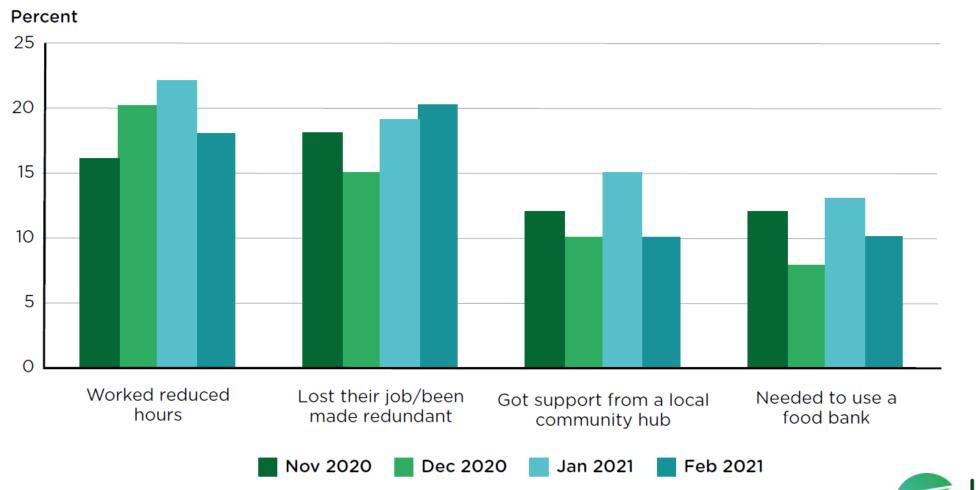




Great Britain average

Source: Resolution Foundation analysis of ONS, 2020

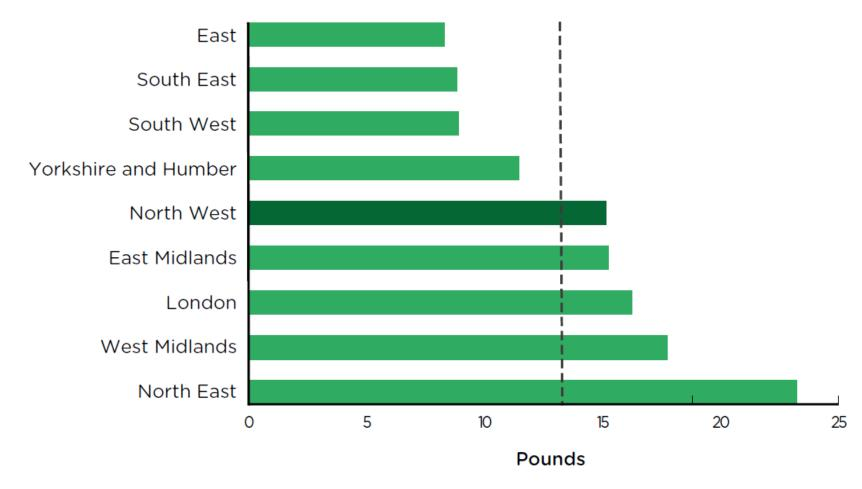
Percentage of people financially impacted by the pandemic in GM, Nov 2020 to February 2021





Source: Greater Manchester Population Survey. February 2021

Public health spending reduction in real terms (£/person), 2014–21, regions in England and England average




--- England average

INSTITUTE of HEALTH EQUITY

Source: MHCLG (2020) and PHE (2020) from IPPR

Framework for Building Back Fairer in Greater Manchester





Recommendations

1. Build Back Fairer for future generations	Prioritise children and young people
2. Build Back Fairer resources	 Rebalance spending towards prevention Build Back Fairer opportunities for all Build Back Fairer commissioning
3. Build Back Fairer standards	Standards for healthy living
4. Build Back Fairer Institutions	 Extend anchor institution approaches Scale up social value contracting and extend business role
5. Build Back Fairer Monitoring and Accountability	 Develop Build Back Fairer equity targets for Greater Manchester
6. Build Back Fairer through greater local power and control	Build Back Fairer devolution





Monitoring and Accountability

MARMOT BEACON INDICATORS





Build Back Fairer